

Project:	AIA#
Item:	
Location:	SIS#
Approved:	

FOOD PREPARATION TABLES

SPE48HC Sandwich Prep Table Mega Top Hydrocarbon Series



5 Year Parts/Labor Warranty Available 7 Year Compressor Warranty

CABINET CONSTRUCTION

- Stainless steel front, sides, top, doors and grille (galvanized back &
- Interior liner is made of corrosion resistant aluminum
- Full electronic control
- Mega top
- Removable hoods made of matching stainless steel
- Self-closing doors with 120° stay-open feature, on cartridge style hinges
- · Easy door removal for service and cleaning
- Field-reversible doors (hinge kit not included)
- Snap-in magnetic gaskets for positive door seal
- Painted aluminum door handles
- 6" Casters, with (2) brakes standard
- 10" Wide cutting board constructed of white polyethylene plastic
- Cutting board removable for cleaning
- Four (4) epoxy-coated steel wire shelves
- Eighteen (18) 1/6 4" deep pans constructed of polycarbonate plastic

OPTIONS & ACCESSORIES

- 3 Year parts/labor standard, additional 2 year warranty available
- Stainless steel back
- Stainless steel interior
- Clear lid
- Door locks
- Overshelves (single or double)
- · Crumb catcher kit
- · Richlite cutting board
- Night cover
- Epoxy coated shelves
- Shelf clips
- · Shelf dividers
- Bottle organizer
- Bun rack
- Pan supports
- Pan support crossbar
- Pan configuration
- 6" Legs or 3" casters
- Low profile casters
- Remote option* (see note on back page)

REFRIGERATION SYSTEM

- Uses environmentally friendly, energy efficient R290 refrigerant, and meets all regulatory requirements for CARB, SNAP, DOE &
- Adaptive defrost
- Epoxy coated evaporator coil
- Maintains product temperatures between 36° 38°F





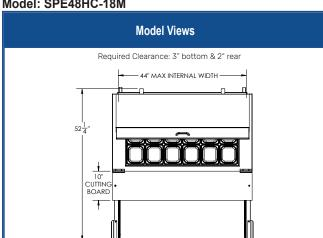




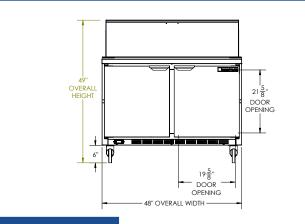
MODEL	SPE48HC-18M	
EXTERNAL DIMENSIONAL DATA		
Width Overall	48"	
Depth Overall	38 %"	
Height Overall with Casters	49"	
No. of Doors	2	
Depth with Door Open 90°	52 1/4"	
Door Openings	19 %" x 21 %"	
Width, Cutting Board	10"	
INTERNAL DIMENSIONAL DATA		
NET Capacity (cubic ft.)	13.01	
Internal Width Overall (in)	44"	
Internal Depth Overall (in)	15 ¾"	
Internal Height Overall (in)	23"	
No. of Shelves	4	
No. of Pans	18	
ELECTRICAL DATA		
Full Load Amperes	2.0	
REFRIGERATION DATA		
Horsepower	1/6	
Capacity (BTU/Hr)	1094	
Heat Rejection (BTU/Hr)	1641	
Charge (lbs/grams)	0.243/110	
SHIPPING DATA		
Gross Weight - Crated	336 lbs	
Height - Crated	48"	
Width - Crated	51"	
Depth - Crated	38"	

*NOTE: Remote units are field wired and come with 6" legs. Refrigerant must be specified at time of order.

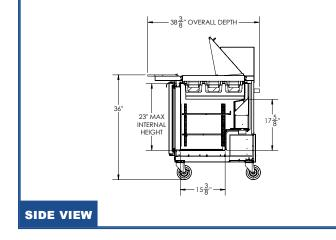
Food Preparation Table: Mega Top Model: SPE48HC-18M



PLAN VIEW



ELEVATION VIEW









115/60/1 NEMA 5-15P Unit pre-wired at factory and include 8' long cord and plug set.



